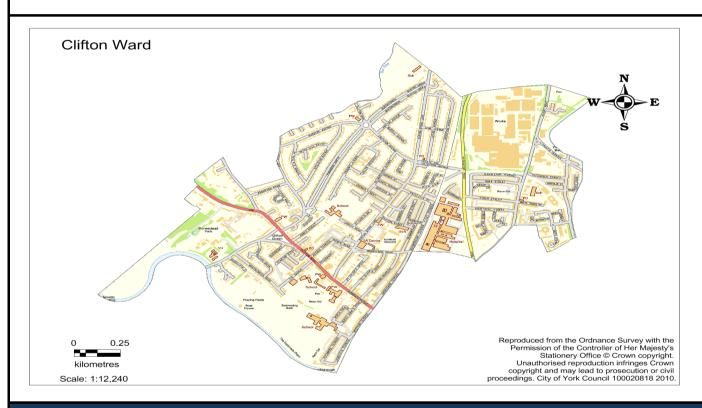
# **York Summary**

- York has 202,433 residents with 9.8% from a black and minority ethnic community group. 84% are in good health, with 15.3% stating they have some limitation in day to day activities.
- 66% of residents own their own home outright or via a mortgage, 18% are private renters and 14% social tenants.
- 73.5% of residents have a NVQ level 1-4 qualification with 18% having no qualification at all.
- 11.1% of children live in poverty and there are 9.1% of households in fuel poverty.
- 7.4% of the working population claim out of work benefits and 0.8% claim job seekers allowance.

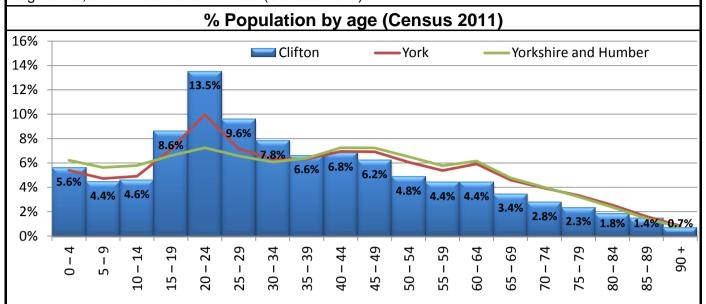


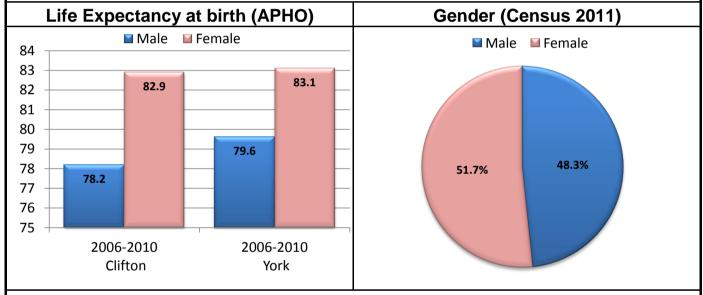
## **Ward Summary**

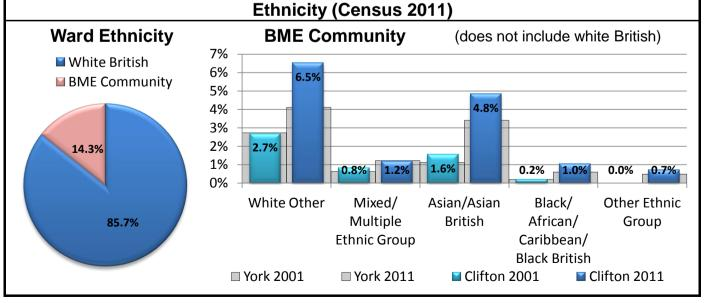
- Clifton has 13,548 residents with 14.3% from a black and minority ethnic community group. This compares to 12,017 residents and a BME proportion of 5.4% in 2001.
- 51% of residents own their own home outright or via a mortgage, 27% are private renters and 21% social tenants.
- 72.9% of residents have a NVQ level 1-4 qualification with 20% having no qualification at all.
- 20.5% children live in poverty and there are 12.9% of households in fuel poverty.
- 8.8% of the working population claim out of work benefits and 1.2% claim job seekers allowance.

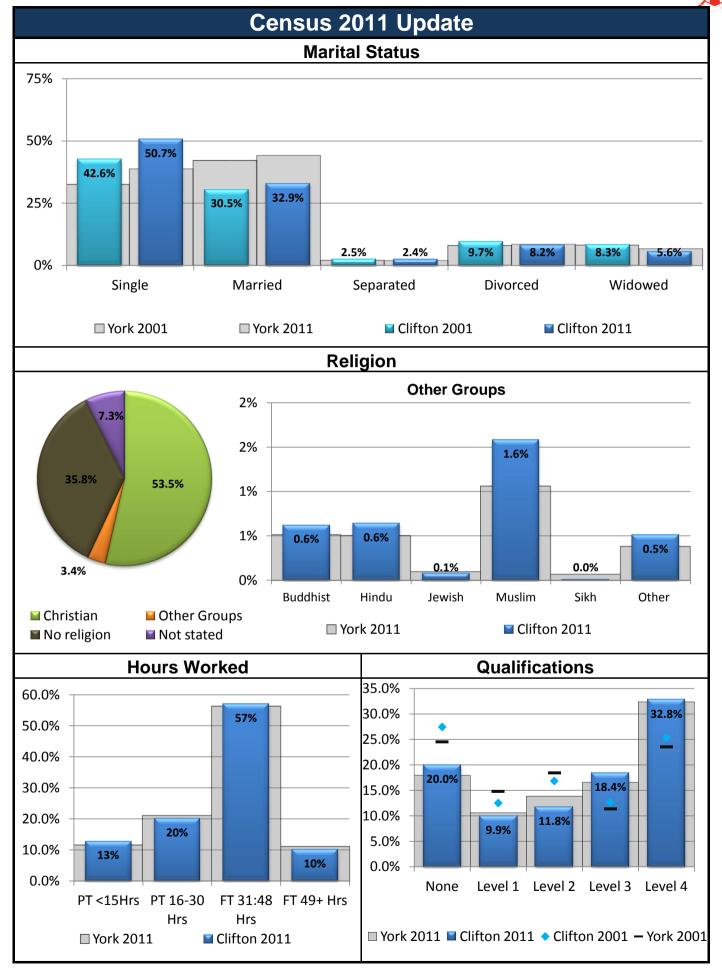
# **Population**

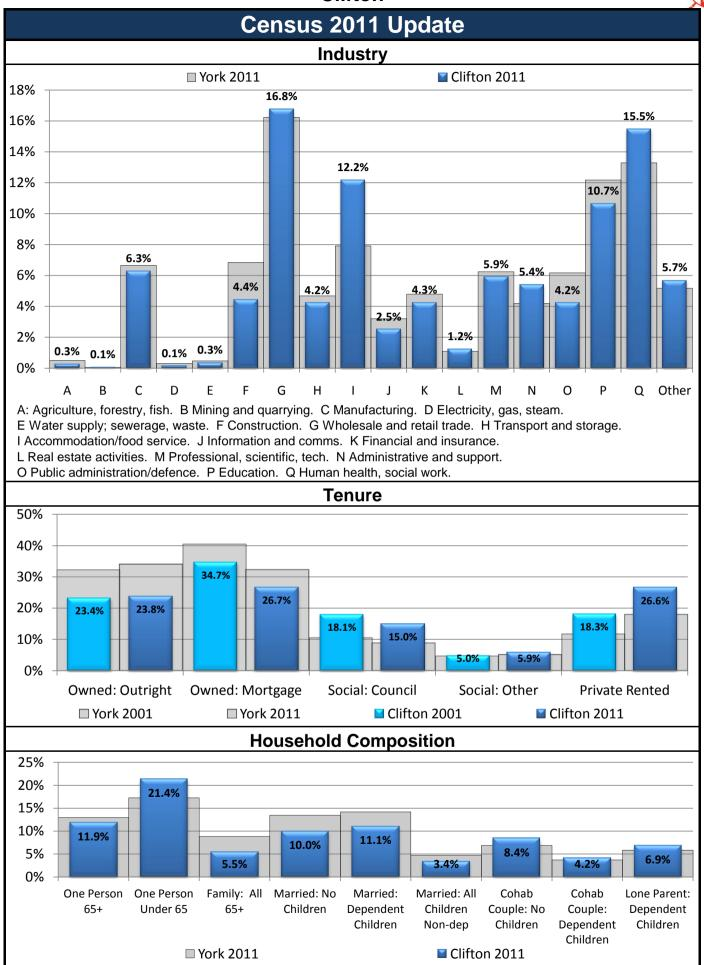
In 2011 the ward's population was 13,548, or 6.8% of York's total population. 36.7% were under the age of 25, and 12.5% were over 65. (Census 2011)

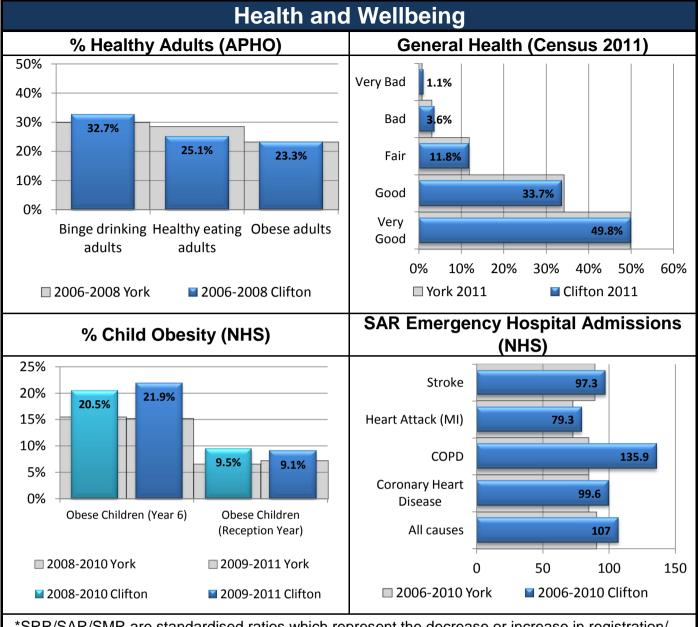




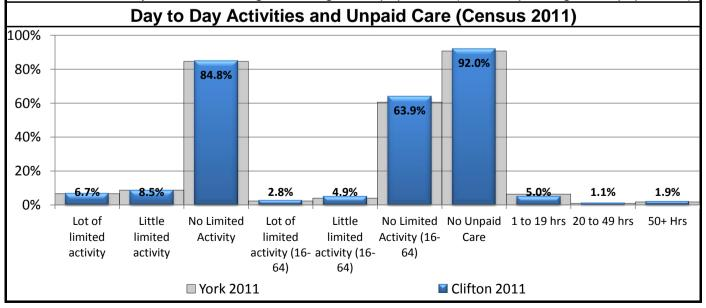


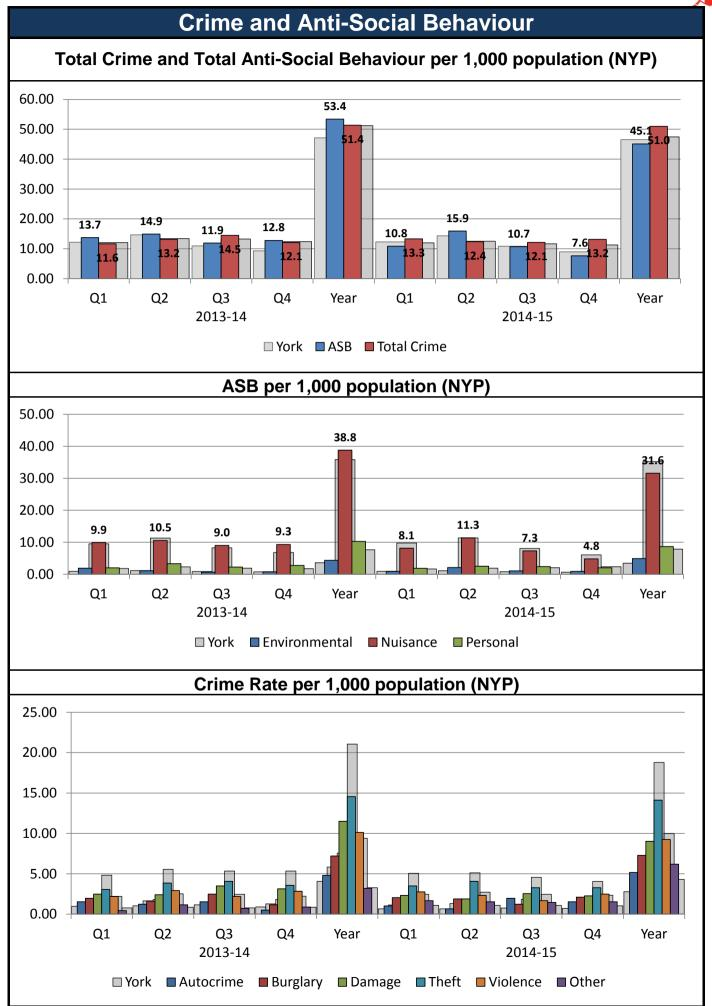


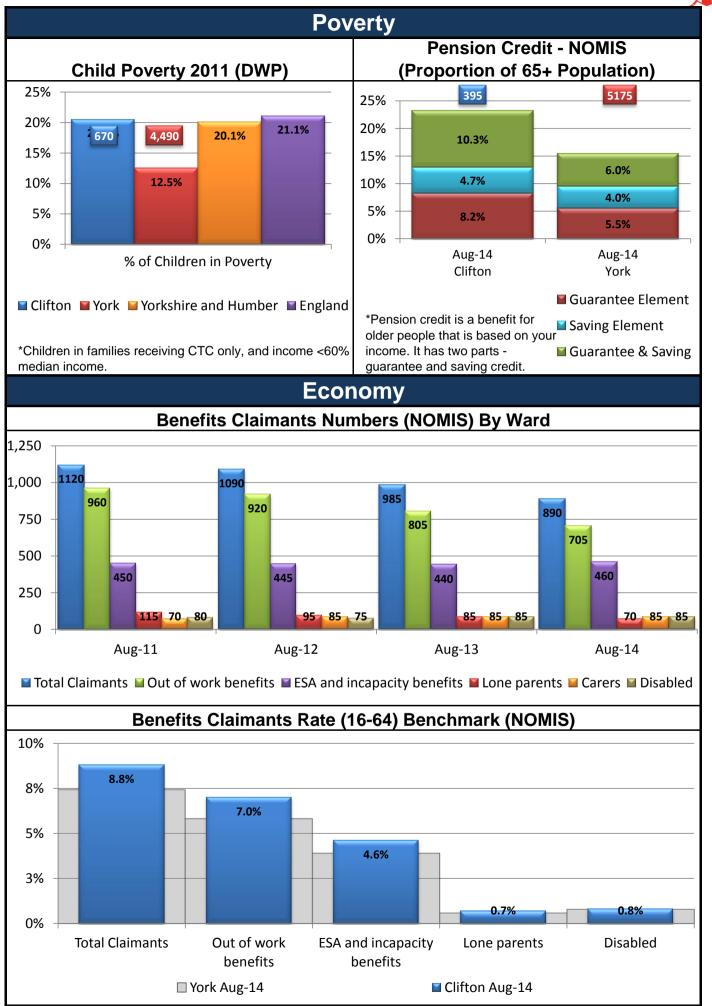


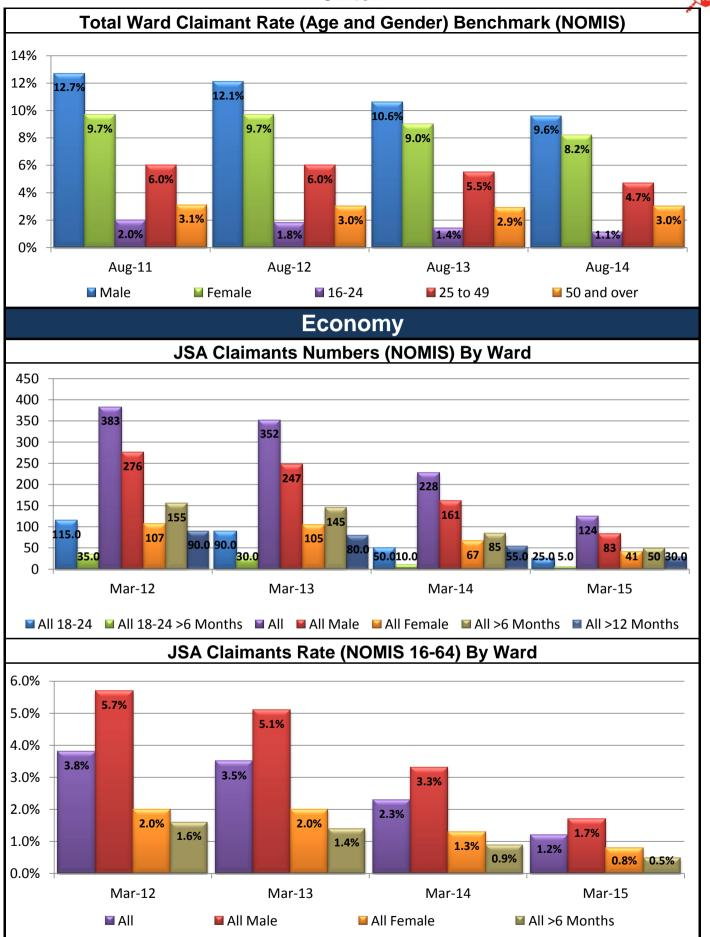


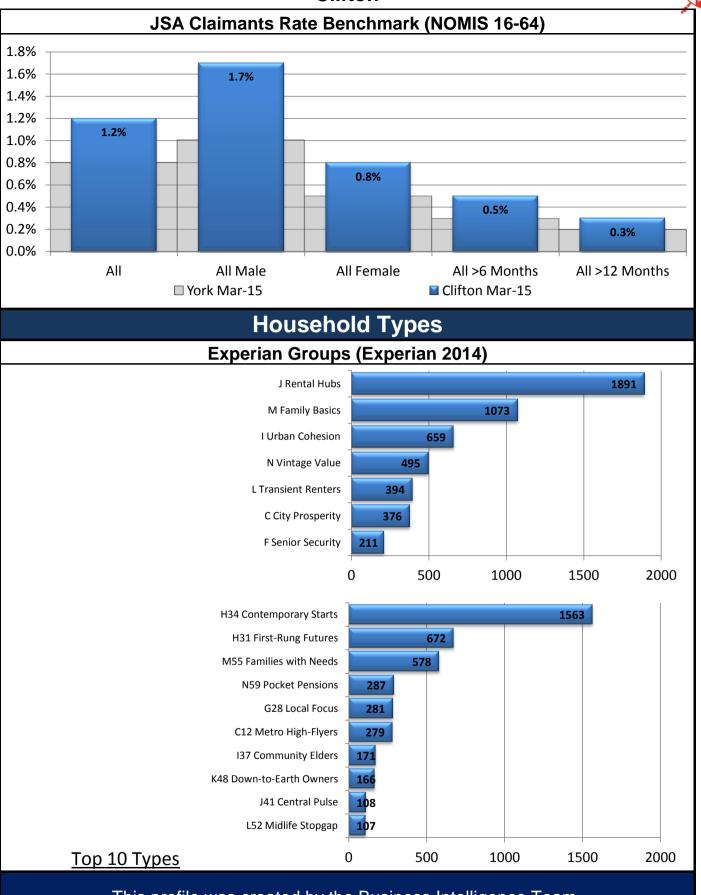
\*SRR/SAR/SMR are standardised ratios which represent the decrease or increase in registration/admission/mortality for the cohort against the general population (100 is equal to general population).











This profile was created by the Business Intelligence Team. Contact business.intelligence@york.gov.uk for further information.

Glossary		
Page 1	BME – Black and Minority Ethnic community	
	NVQ – National Vocational Qualification	
Page 2	Census – 2011 survey carried out by the Office for National Statistics	www.ons.gov.uk/census
Page 5	APHO – Association of Public Health Observatories	http://www.apho.org.uk
	COPD – Chronic obstructive pulmonary disease	
	SRR/SAR/SMR - Standardised ratios which represent the decrease or increase in registration/admission/mortality for the cohort against the general population (100 is equal to general population).	
Page 6	ASB – Anti-Social Behaviour	
	NYP – North Yorkshire Police	
Page 7	CTC – Child Tax Credit	
	DWP – Department for Work and Pensions	http://www.gov.uk/dwp
	NOMIS – Official labour market statistics provided by the Office for National Statistics	http://www.nomisweb.co _uk/
	ESA – Employment and Support Allowance	
Page 8	JSA – Job Seekers Allowance	
Page 9	Experian – Classification system used to provide a detailed understanding of citizen's location, demographics, lifestyle and behaviour	